Liveheats x Surf Life Saving Carnival Operations



PRE CARNIVAL

Wristband information



Is your wristband correctly assigned to you?

Check by scanning the QR code on the underside



Don't have a wristband?

Tell your Team Manager ASAP

No wristband = No race



Need a replacement wristband?

Purchase a new one from the Competition Admin Area

Draw information

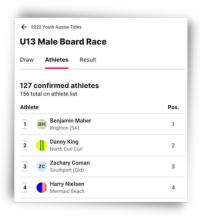


Check with organiser



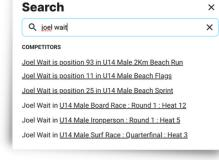
Event entries will be published via your Liveheats organisation page prior to the competition.

It is the athlete's job to check they are entered correctly



The random draw will be visible on the LiveHeats page of your organisation.





You can also search your name to find your random position in an event and then your progression afterwards

Random number and pre marshalling information



Your athlete number will change each event



It's the responsibility of the athlete / Team Manager to know your random draw number! This can be done using any device with internet via liveheats.com



Do NOT forget your random draw number OR your wristband!



Once you hear the FIRST CALL for marshalling, approach the marshalling area in high visibility rash vests and club cap



Liveheats x SLS Carnival Operations



MARSHALLING

Important information



NO team changes at marshalling

Team changes must be made at the administration centre BEFORE the first marshalling call

SW 47 B 1G1

Remember your random draw number!

We suggest writing your random draw number on the athlete's hand Eg. SW (Swim) 47, B (Board) 161 etc.



Athletes will be scanned into a marshalling pen

Once you enter you can't to leave until you are called to the start line

No parents, team managers are permitted in this area



0

Marshalling Officials will confirm your participation in the event by scanning of the wristband as you enter the marshalling area



Once marshalling has finished, heats will be drawn and event progression announced by marshal



Marshalls will use your random draw number to assign you to your heats, NOT calling names individually!



Craft NOT permitted in marshalling area



Once the first heat is assigned they are in instructed to collect craft (if required) and go straight to the line

A line marshal will ensure you are in correct order



Marshals will continue to assign the remaining heats in the marshalling area

Stay in your heat when you have been lined up!



Liveheats x SLS Carnival Operations



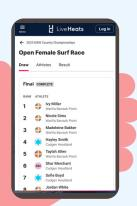
RECORDING & FUTURE ROUNDS



Every athlete MUST be scanned to record their results regardless of progressions



General guidance





Parents and Team
Managers should
always use
liveheats.com
to see athlete
progression through
the rounds



It will also inform athletes, parents and team managers of their heat number and line position as the event progresses



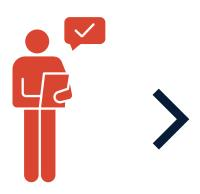
As the event progresses, the next rounds will be called into marshalling, via the PA announcing system with athletes EXPECTED to know their heat and position in the subsequent rounds



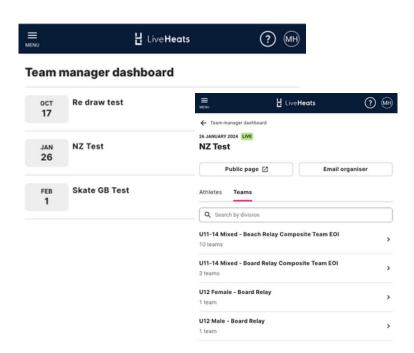
Liveheats x SLS Carnival Operations



TEAM MANAGER



Nominated team managers now have the ability to perform team change teams from their phones



Team manager guidance





Team managers
MUST be nominated
to the event
organisers prior to
the event
commencement



Nominated team managers will be automatically sent a Liveheats email with instructions on how to activate the team manager function



Once activated team managers can easily edit team rosters for relay events

> Liveheats Team Manager Guide

